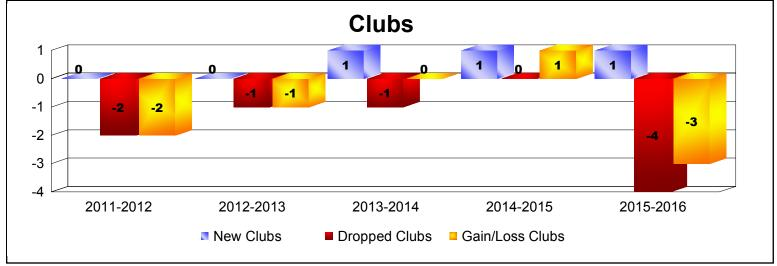
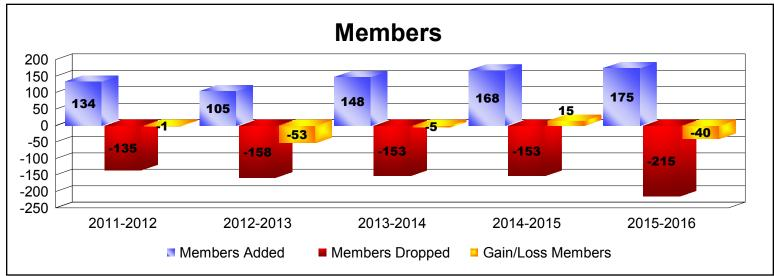
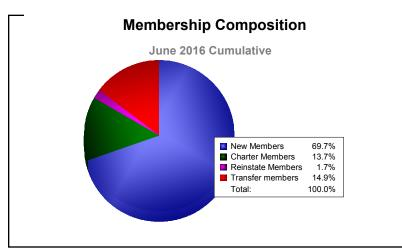
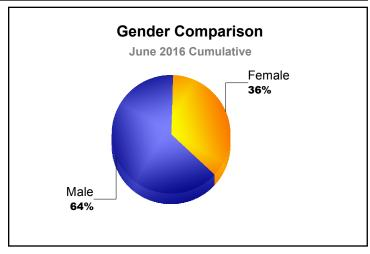
District 202 M As of June 2016 Cumulative

Year	New Clubs	Dropped Clubs	Gain/ Loss Clubs	New Members	Charter Members	Reinstate Members	Transfer Members	Total Member Added	Total Members Dropped	Gain/ Loss Members
2011-2012	0	-2	-2	122	0	2	10	134	-135	-1
2012-2013	0	-1	-1	92	0	3	10	105	-158	-53
2013-2014	1	-1	0	89	39	3	17	148	-153	-5
2014-2015	1	0	1	126	29	6	7	168	-153	15
2015-2016	1	-4	-3	122	24	3	26	175	-215	-40
Average	1	-2	-1	110	18	3	14	146	-163	-17









MBR0065 Page 1 of 1 9/15/2016 10:44:25AM